RBC Global Choices Growth Portfolio



Investment objective

This portfolio is a strategic asset allocation fund. It focuses on providing long-term capital growth. It does this by investing primarily in units of other mutual funds (called the underlying funds), emphasizing equity mutual funds for higher growth potential, with some exposure to fixed-income mutual funds for diversification.

Fund details

Series	Load structure	Currency	Fund code
F	No load	CAD	RBF3351
Inceptio	n date	January	/ 2022
Total fur	nd assets \$MM	13.9	
Series F	NAV \$	11.32	
Series F	MER %	1.00	
Income	distribution	Appual	.,
		Annual	•
Capital (gains distributio	n Annual	У
Sales st	atus	Open	
Minimu	m investment \$	500	
Subsequ	uent investment	\$ 25	
Risk rat	ing	Low to	Medium
Fund ca	tegory	Global	Equity

Benchmark

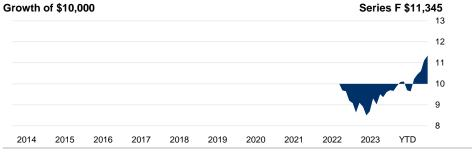
75% MSCI ACWI Total Return Net Index

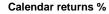
Balanced

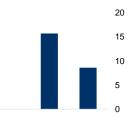
24% Bloomberg Global Aggregate Bond Index (Hedged to CAD)

1% FTSE Canada 30 Day TBill Index

Performance analysis for Series F as of March 31, 2024







2014					2019		2021			YTD	
_	_	_	_	_	_	_	_	_	15.7	8.6	Fund
_	_	_	_		_	_	_	_	1 st	1 st	Fund Quartile
1 Mth	3 Mt	h 6 N	lth 1	Yr	3 Yr	5 Yr	10 Yr	Since	e incep.	Trailing	g return %

2.1	8.6	17.0	18.1	_	_	_	6.5	Fund
3 rd	1 st	1 st	1 st	_	_	_	_	Quartile
1,233	1,232	1,210	1,182	_	_	_	_	# of funds in category

Portfolio analysis as of March 31, 2024

Asset mix % Assets Cash 2.8 Fixed income 23.8 Canadian equities 3.3 U.S. equities 43.7 European equities 11.6 Asia-Pacific equities 2.3 Emerging markets equities 12.4 Other 0.0

Equity style

		0.5	40	Weight %
Large	4	35	42	> 50
Mid	2	10	5	25-50
0 "				10-25
Small	0	1	1	○ 0-10

Value Blend Growth

Equity characteristics

Dividend yield (%)	1.7
Price to earnings ratio (forward)	20.9
Price to book ratio	0.8
Weighted average market	653.9
capitalization (\$Bn)	

Portfolio analysis continued as of March 31, 2024

op 25 holdings	% Assets	Equity sector allocation	%	Fixed income characteristics	
Sun Life MFS Global Growth Fund - Seri	es I 32.9	Information Technology	25.7	Current yield (%)	
NBI International High Conviction Equity	11.4	Financials	15.0	Yield to maturity (%)	
Private Portfolio - Series O		Industrials	13.6	Duration (years)	
Fidelity U.S. Focused Stock Fund - Serie	s O 10.3	Consumer Discretionary	10.9	Average term to maturity (years)	
/anguard Total Stock Market ETF	10.0	Health Care	10.8	Average credit rating	
PIMCO Flexible Global Bond Fund - Seri	es I 9.9	Communication Services	8.6	o o	
nvesco Global Bond Fund (Canada) - So	eries 9.7	Consumer Staples	8.4		
invesco Giobai Bona Pana (Canada) - Si 	enes 9.1	Energy	2.4		
CI Emerging Markets Corporate Class -	8.9	Materials	2.2		
Series I		Real Estate	1.2	Fixed income breakdown	
BMO Emerging Markets Bond Fund	2.5	Utilities	0.9	Government Bonds	
(Unhedged) - Series I CI High Yield Bond Fund - Series I	1.7	Unclassified	0.3	Corporate Bonds	
Fidelity Canadian Disciplined Equity Fun				Other Bonds	
Series O	u - 1.1			Securitized Debt	
Total % of top 25 holdings	98.4	-		ST Investments (Cash & Other)	
Total number of portfolio holdings	14			Direct Mortgages	

Distributions (\$)/unit*	YTD	2023	2022	2021	2020	2019	2018	2017	2016	2015	2014
Interest	_	0.00	0.00	_	_	_	_	_	_	_	_
Canadian dividends	_	0.00	0.00	_	_	_	_	_	_	_	_
Foreign dividends	_	0.08	0.05	_	_	_	_	_	_	_	_
Foreign taxes paid	_	_	_	_	_	_	_	_	_	_	_
Capital gains	_	_	_	_	_	_	_	_	_	_	_
Return of capital	_	0.00	_	_	_	_	_	_	_	_	_
Total distributions	0.00	0.09	0.06	_		_	_		_	_	_

^{*}Income type characterization and foreign taxes paid for the previous year, are reported at or around January month-end. Distributions reported are for the same series as the performance analysis. For distributions on other series please visit rbcgam.com/funds.

Manager bios

Sarah Riopelle, RBC Global Asset Management Inc.

Sarah Riopelle is Managing Director & Senior Portfolio Manager, Investment Solutions at RBC GAM. Sarah began her investment career in 1996. She is a member of the RBC Investment Strategy Committee and is responsible for the firm's entire suite of RBC Portfolio Solutions. Sarah has a Bachelor of Commerce in Finance and International Management from the University of Ottawa and is a CFA charterholder.

Disclosure

RBC Funds, RBC Private Pools, RBC Alternative Funds and PH&N Funds are offered by RBC Global Asset Management Inc. (RBC GAM) and distributed through authorized dealers.

Commissions, trailing commissions, management fees and expenses all may be associated with mutual fund investments. Please read the prospectus or Fund Facts document before investing. Except as otherwise noted, the indicated rates of return are the historical annual compounded total returns including changes in unit value and reinvestment of all distributions and do not take into account sales, redemption, distribution or optional charges or income taxes payable by any unitholder that would have reduced returns. The rates of return for periods of less than one year are simple rates of return. Mutual funds are not guaranteed or covered by the Canadian Deposit Insurance Corporation or by any other government deposit insurer. For funds other than money market funds, unit values change frequently. For money market funds, there can be no assurances that the fund will be able to maintain its net asset value per unit at a constant amount or that the full amount of your investment in the fund will be returned to you. Past performance may not be repeated.

The fund profile is provided for informational purposes only. Particular investments and/or trading strategies should be evaluated relative to each individual's investment objectives. The information contained in the fund profile is not, and should not be construed as, investment or tax advice. You should not act or rely on the information contained in the fund profile without seeking the advice of an appropriate professional advisor.

This document has been compiled by RBC GAM from sources believed to be reliable, but no representations or warranty, express or implied, are made by RBC GAM, its affiliates or any other person as to its accuracy, completeness or correctness. All opinions and estimates constitute RBC GAM's judgment as of the date of this document, are subject to change without notice and are provided in good faith but without legal responsibility.

Graphs are only used to illustrate the effects of the compound growth rate and do not reflect future values of any fund or returns on investment of any fund. Growth of \$10K chart shown represents a hypothetical investment of the Fund over the last 10 years, or from the last day of the since inception month for funds with less than 10 years performance history. The chart assumes reinvestment of all distributions and is net of fees.

MER (%) for RBC Funds, PH&N Funds and BlueBay Funds is based on actual expenses for the preceding calendar year or most recent half-year period ended June 30 expressed on an annualized basis, depending on availability of data at the time of publication. Net asset figures include all series of a fund. Fund category is determined by the Canadian Investment Funds Standards Committee (CIFSC).

Quartile rankings and equity style box information are determined by Morningstar Research Inc., an independent research firm. Quartile rankings are comparisons of the performance of a fund to other funds in the applicable Fund category and are subject to change monthly. The quartiles divide the data into four equal segments expressed in terms of rank (1, 2, 3 or 4). The Morningstar Equity Style BoxTM is a nine-square grid that illustrates the investment style of a security. Morningstar information contained herein is proprietary to Morningstar and is not warranted to be accurate, complete or timely. Neither Morningstar nor its content providers are responsible for any damages or losses arising from any use of this information. © 2024 Morningstar Research Inc.

The information reported in Portfolio Analysis is subject to change and is based on data available to RBC GAM as of the date of this report. Portfolio characteristics are gross of fees. Equity and fixed income characteristics for balanced funds/portfolio solutions are reported based on the respective equity or fixed income portion of the portfolio.

Series H and Series I units are not available for purchase by new investors. Existing investors who hold Series H or Series I units can continue to make additional investments into the same series of the funds they hold.

RBC GAM is the asset management division of Royal Bank of Canada (RBC) which includes RBC Global Asset Management Inc., RBC Global Asset Management (U.S.) Inc., RBC Global Asset Management (UK) Limited, and RBC Global Asset Management (Asia) Limited, which are separate, but affiliated subsidiaries of RBC.

®/™ Trademark(s) of Royal Bank of Canada. Used under licence. © RBC Global Asset Management Inc. 2024

